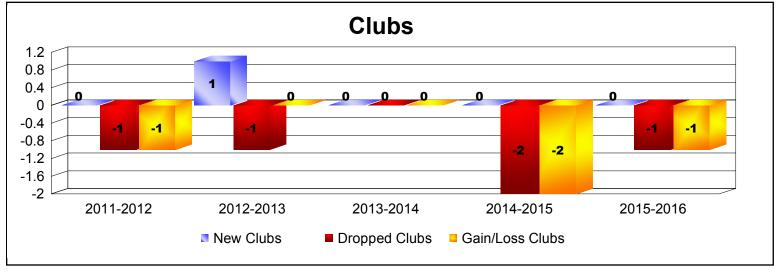
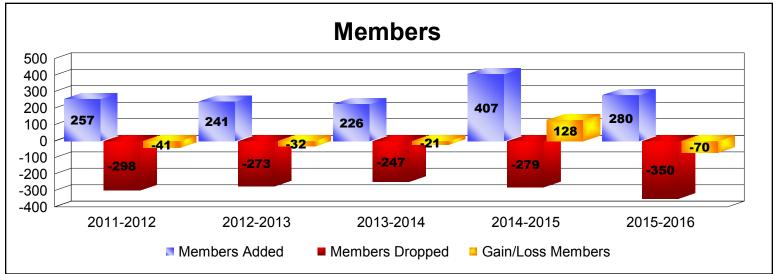
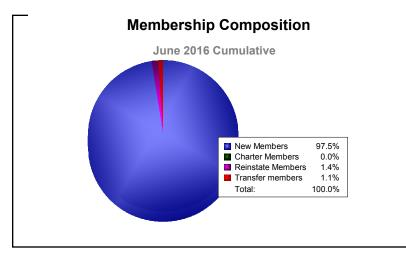
District 337 D

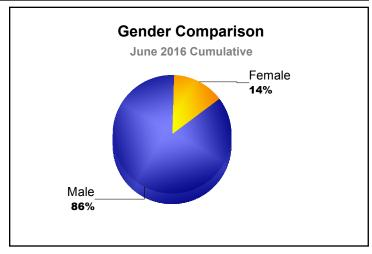
As of June 2016 Cumulative

Year	New Clubs	Dropped Clubs	Gain/ Loss Clubs	New Members	Charter Members	Reinstate Members	Transfer Members	Total Member Added	Total Members Dropped	Gain/ Loss Members
2011-2012	0	-1	-1	254	0	2	1	257	-298	-41
2012-2013	1	-1	0	217	20	1	3	241	-273	-32
2013-2014	0	0	0	213	8	2	3	226	-247	-21
2014-2015	0	-2	-2	401	0	2	4	407	-279	128
2015-2016	0	-1	-1	273	0	4	3	280	-350	-70
Average	0	-1	-1	272	6	2	3	282	-289	-7









MBR0065 Page 1 of 1 9/15/2016 10:43:55AM